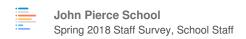


John Pierce School

School Staff Spring 2018



Report created by Panorama Education





Summary

Topic Description	Results	Comparison	
District Climate	60% ▲7 since last survey	44 % 48 %	K - 8 Brookline Public Schools
Educating All Students	76% →2 since last survey	69% 71%	K - 8 Brookline Public Schools
Feedback	23% •9 since last survey	21% 26%	K - 8 Brookline Public Schools
Professional Learning	44% 8 since last survey	35% 36%	K - 8 Brookline Public Schools
School Climate	74% • 14 since last survey	60% 64%	K - 8 Brookline Public Schools
School Leadership	71% • 21 since last survey	43 % 49 %	K - 8 Brookline Public Schools
Staff-Family Relationships	78% •4 since last survey	68% 69%	K - 8 Brookline Public Schools
Staff-Leadership Relationships	81% △27 since last survey	58% 62%	K - 8 Brookline Public Schools



Teaching Efficacy

69%

10

since last survey

61% K - 8

64% Brookline Public Schools

67 responses



District Climate

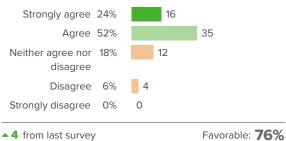
Your average Change 60% since last survey 67 responses

K - 8 Grouping average:

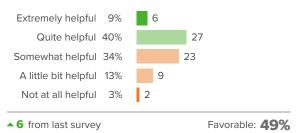
District average: 48% Brookline Public Schools

How did people respond?

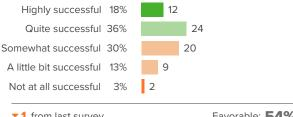
Q.1: At work I have the opportunity to do what I do best every day.



Q.2: How helpful are district leaders in providing the support you need to do your job well?

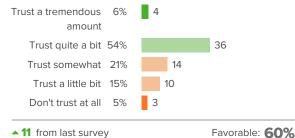


Q.3: How successful are district leaders in communicating important information to staff?



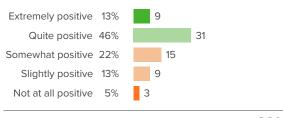
▼1 from last survey Favorable: 54%

Q.4: To what extent do you trust the district leaders to do what they say they will do?



▲ 11 from last survey

Q.5: Overall, how positive is the working environment in the district as a whole?



▲ 13 from last survey

Favorable: 60%



Educating All Students

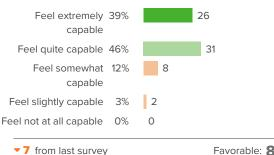
Your average Change **76**% since last survey 67 responses

K - 8 Grouping average:

District average: 71% Brookline Public Schools

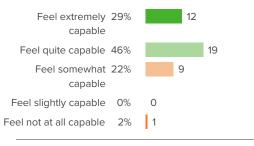
How did people respond?

Q.1: To what extent do you feel capable of interacting with students at this school who are from a different racial and/or cultural background from your own?



Favorable: 85%

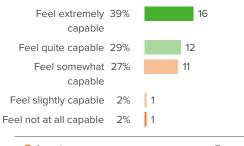
Q.2: When an issue of diversity arises in your class, to what extent do you feel capable of addressing the situation?



▼ 7 from last survey

Favorable: 76%

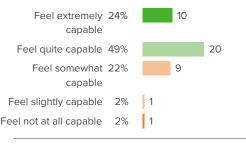
Q.3: To what extent do you feel capable of incorporating material about people from different racial or cultural backgrounds into your curriculum?



▼8 from last survey

Favorable: 68%

Q.4: To what extent do you feel capable of having conversations about race with your students?



▲ 14 from last survey

Favorable: 73%



Feedback

Your average Change

23%

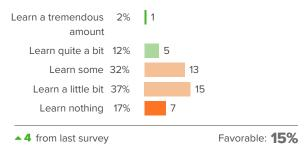
67 responses since last survey

K - 8 Grouping average: 21% K - 8

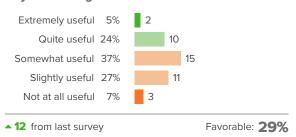
District average: **26%** Brookline Public Schools

How did people respond?

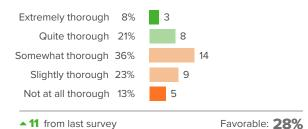
Q.1: How much do you learn from the teacher evaluation processes at your school?



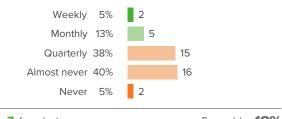
Q.2: How useful do you find the feedback you receive on your teaching?



Q.3: At your school, how thorough is the feedback you receive in covering all aspects of your role as a teacher?



Q.4: How often do you receive (formal or informal) feedback on your teaching?



▲ 7 from last survey



Professional Learning

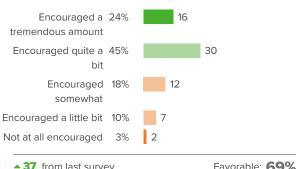
Your average Change since last survey 67 responses

K - 8 Grouping average: **35%** K-8

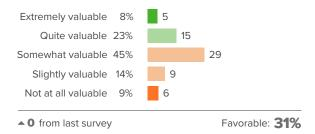
> District average: **36%** Brookline Public Schools

How did people respond?

Q.1: At this school, to what extent are your ideas and suggestions for improvement encouraged?

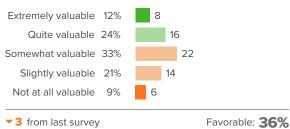


Q.2: How valuable are the professional development opportunities that are organized by this school (or, for BHS teachers, department)?

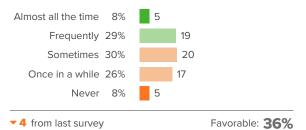


▲ 37 from last survey Favorable: 69%

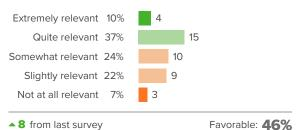
Q.3: How valuable are the professional development opportunities that are organized by district staff?



Q.4: How often do your professional development opportunities help you explore new ideas?



Q.5: How relevant have your professional development opportunities been to the content that you teach?





School Climate

74% Change

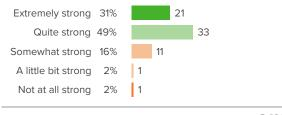
74% since last survey

K - 8 Grouping average: **60%** K - 8

District average: **64%** Brookline Public Schools

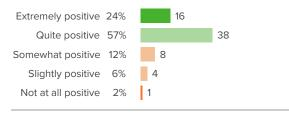
How did people respond?

Q.1: To what extent does this school have a strong sense of community?



▲ 12 from last survey Favorable: 81%

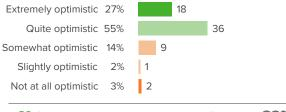
Q.2: Overall, how positive is the working environment at this school?



▲ 19 from last survey

Favorable: 81%

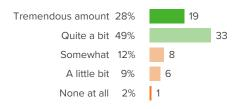
Q.3: How optimistic are you that this school will continue to improve?



▲ 30 from last survey

Favorable: 82%

Q.4: To what extent is there a culture of collaboration among educators in their school?



Favorable: 78%

Q.5: How respectful are the relationships between staff and students at this school?



▲ 2 from last survey

Favorable: **84%**

Q.6: How well does this school address matters related to students' socioeconomic status?

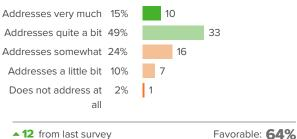


▼1 from last survey

Favorable: 39%

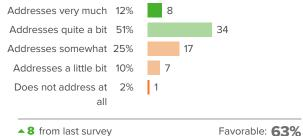


Q.7: How well does this school address matters related to students' race/ethnicity?



related to students' disabilities?

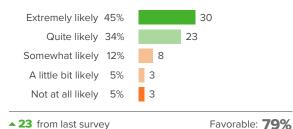
Q.8: How well does this school address matters



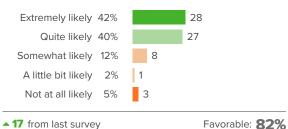
▲ 12 from last survey



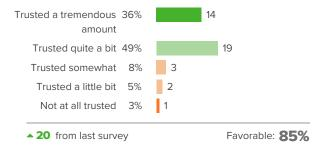
Q.10: If a friend or colleague were looking for a teaching job, how likely would you be to recommend this school to them?



Q.9: If a friend or colleague were looking for a school to send their children, how likely would you be to recommend this school to them?



Q.11: To what extent are teachers at this school trusted to teach in the way they think is best?





School Leadership

Your average Change
71%

△ 21

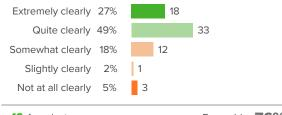
67 responses since last survey

K - 8 Grouping average: **43%** K - 8

District average: 49% Brookline Public Schools

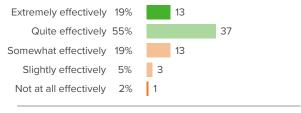
How did people respond?

Q.1: How clearly do school leaders communicate and reinforce their goals for this school?



▲ 16 from last survey Favorable: **76%**

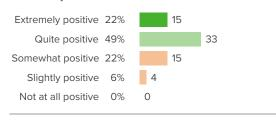
Q.2: How effectively do school leaders communicate important information to staff?



▲ 15 from last survey

Favorable: 75%

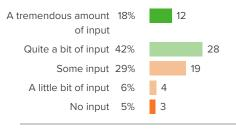
Q.3: How positive is the culture of this school?



▲ 9 from last survey

Favorable: **72%**

Q.4: When the school (or, for BHS teachers, department) makes important decisions, how much input do staff members have?



▲ 43 from last survey

Favorable: 61%



Staff-Family Relationships

78% Change

78% 4

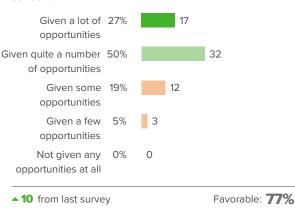
67 responses since last survey

K - 8 Grouping average: **68%** K - 8

District average: **69%** Brookline Public Schools

How did people respond?

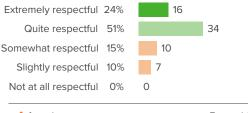
Q.1: To what extent are parents/guardians given opportunities to be meaningfully involved at this school?



Q.2: How successful is this school in communicating with students' families?



Q.3: At this school, how respectful are the parents towards you?



▼1 from last survey

Favorable: 75%



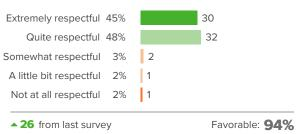
Staff-Leadership Relationships

K - 8 Grouping average: **58%** K - 8

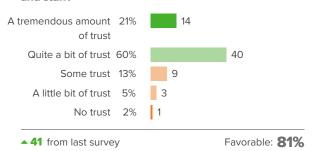
District average: **62%** Brookline Public Schools

How did people respond?

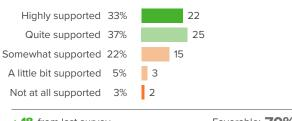
Q.1: How respectful are this school's leaders towards you?



Q.2: How much trust exists between school leaders and staff?

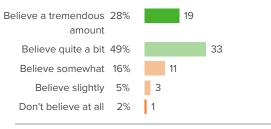


Q.3: To what extent do you feel supported by this school's leaders?



▲ 18 from last survey Favorable: 70%

Q.4: To what extent do you believe this school's leaders will do what they say they will do?



▲ 24 from last survey



Teaching Efficacy

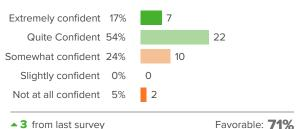
Your average Change 69% since last survey 67 responses

K - 8 Grouping average:

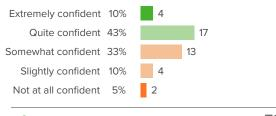
District average: 64% Brookline Public Schools

How did people respond?

Q.1: How confident are you that you can meet the learning needs of students with disabilities?



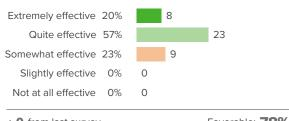
Q.2: How confident are you that you can move through material at a pace that works well for each of your students?



▲ 6 from last survey

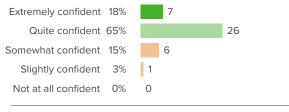
Favorable: 53%

Q.3: How effective do you think you are at managing particularly disruptive classes?



▲ 0 from last survey Favorable: 78%

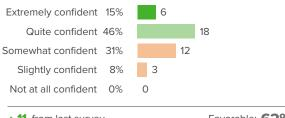
Q.4: How confident are you that you can engage students who typically are not motivated?



▲ 32 from last survey

Favorable: 83%

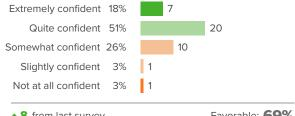
Q.5: How confident are you that you can meet the learning needs of students whose first language is not **English?**



▲ 11 from last survey

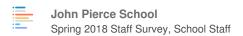
Favorable: 62%

Q.6: How confident are you that you can meet the learning needs of your most advanced students?



▲8 from last survey

Favorable: 69%





Other questions

How did people respond?

